Common English Phrases for the Japanese Classroom

Part A: For Teachers	Who? What? Where? When?					
1) Before the Lesson:	Where? When? Why?					
<u>Opening</u> :						
Good morning! He	ello! Good afternoon!					
How are you?	How is the weather?					
今日はあなたが ~ ですカ	∿。 Are you ~ today?					
<u>Questions</u> :						
(名前)が休みですか。	Is ~ here today?					
(誰かいない時に)	Where is \sim ?					
2) During the Lesson:						
3) After the Lesson:						

4) Outside the Classroom:

Goodbye, have fun!

Yes, you may / you can / go ahead / of course!

Part B: For Students

- 1) Before the Lesson:
- 2) During the Lesson:
- 3) After the Lesson:
- 4) Outside the Classroom:
- May I come in? 入ってもいいですか。

Common English Phrases for the Japanese Classroom

For Teachers



挨拶の言葉。
 自然に反応するとき。
 注目させるとき。
 命令するとき。
 痛令するとき。
 褒める文句。
 内容、時間、場所の整理。
 同情するとき。
 理解を確認するとき。

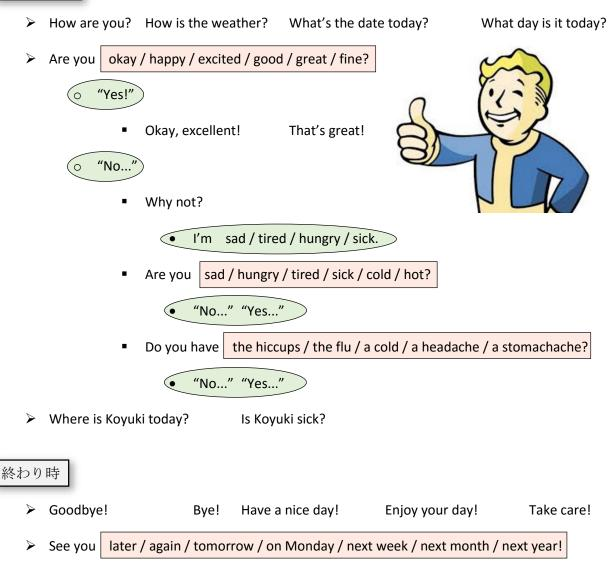
Who? What? When? Where? Why?

1. Greetings and farewells 挨拶の言葉

始まり時

- Good morning! Hello! Good afternoon!
- Let's start "Happy English Time"!

質問する時



Get well soon!
Feel better soon!

2. Spontaneous reactions

自然に反応するとき。

Here you are. Thank you! You're welcome.
 Bless you!

 "Thank you."
 "Thank you."
 Excuse me? Sorry, what? Repeat that, please?

 Speak up / loudly / slowly / quietly please.

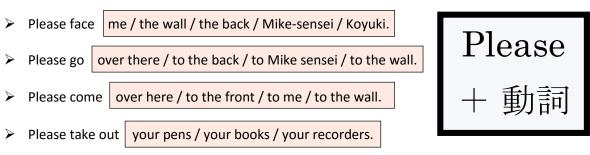
3. Getting their attention

注目させるとき。

	Excuse me Koyuki!	Koyuki, pay attention please.	
۶	Please <u>listen</u> to me now	Please be quiet now	Stop talking please
	Please <u>look</u> at me now	Eyes up please	Face me please
	Can I have your <u>attention</u> ?	Can you listen to me / look at	me / face me please?

4. Telling them to do something

命令するとき。



- <u>Please</u> + 動詞を使えば、便利な命令文を作れます。
- ▶ <u>Let's</u> + 動詞を使ったら、「一緒にしよう」っていう感じです。
- ▶ <u>Don't</u> + 動詞を使うと、否定文になります。

<u>Come</u> over here	<u>Go</u> over there	
<u>Open</u> your ()	<u>Close</u> your ()	
<u>Stand</u> up	<u>Sit</u> down	
<u>Make</u> () groups	<u>Make</u> groups of ()	
<u>Repeat</u> after me	<u>Share</u> your ()	
<u>Raise</u> your hands	<u>Lower</u> your hands	
<u>Read</u> the board	<u>Find</u> a partner	
Listen to ()	Look at ()	
Speak up / loudly / s		
<u>Clean</u> up	<u>Put</u> away your ()	
<u>Guess</u>	<u>Think</u>	
<u>Start</u>	<u>Finish</u>	
<u>Run Jump</u>	<u>Turn</u> around	
<u>Freeze</u> <u>Stop</u>	<u>Touch</u> your ()	

5. Encouraging expressions

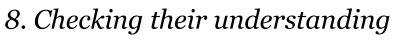
褒める文句。

Right! That's right! You're right! Well done! Very nice! 「job」を下にある箱の褒める言葉に付けると、「頑張ったね」っていう感じです! \geq Incredible! Fantastic! Superb! <u>Awesome</u>! Wonderful! Amazing! Great! Good! **Excellent**! Nice! **Brilliant!** Fabulous! Don't / Never give up! You can do it! Keep going! Mmmm, think, think, think. Mmmm, guess, guess, guess. Do your best! Try your best! Try your hardest! Try, try, try! > Almost! Nearly! Close! 6. Organizing contents, time and places 内容、時間、場所の整理。 Let's start happy English time! Today's topic is colors / shapes / animals / numbers / food.

- Today's goal is listening / speaking.
- First, let's... Next, let's... Now, lets... Last, let's...
- > Any questions? Any volunteers?
- Let's finish happy English time!

7. Showing sympathy 同情するとき。

\triangleright	Try again, plea	se. Once mo	ore, please.	Say it again, please.	Can you repeat, please?	
	Just relax.	Don't worry.	lt's oka	y. Take a deep	breath, you can do it!	



理解を確認するとき。

> Are you ready?

