

## Education in Nagasaki Prefecture



Remote Learning from Iki City (Uku High School)



Co-editing on a personal computer for each student (Shimabara High School)



Entrepreneurship Seminar for High School Students



Utilization of ICT (Isahaya Special Needs School)

### Nagasaki Prefecture Educational Policy

Nagasaki prefecture's educational policy encourages the nurturing of well-rounded individuals that possess public spirit, and contribute to peace and development within Japan and around the world. The history of international exchange is still alive, and Nagasaki's educational policy proposes that we value the inheritance of the traditions and cultures of our birthplace, protect the surrounding nature, and value the preciousness of life and personal dignity.

In order to establish "Nagasaki: The Prefecture of Education,", schools, families and citizens in Nagasaki should become aware of their individual roles and responsibilities, and offer each other a helping hand. The citizens of the prefecture should raise their children in good health, and continue learning throughout the course of their lifetime. This is the vision of our society that we now wish to realize.

In particular, while providing our children with deep affection, people involved in education should be conscious of their mission, and strengthen their understanding and leadership abilities in order to fulfill the educational policy in our prefecture.



# Nagasaki Prefectural Board of Education

3-1, onoue-machi, Nagasaki-city, Japan, 850-8570 TEL 095-824-1111

URL : http://www.pref.nagasaki.lg.jp/edu/

### Outline of Nagasaki Prefecture

Area

4,130.98

Population

(July 1,2021) 1,299,257

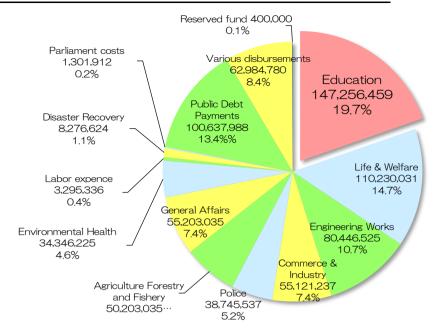
( April

 Municipalities 13cities 8towns (April 1, 2021)

## Educational Finance

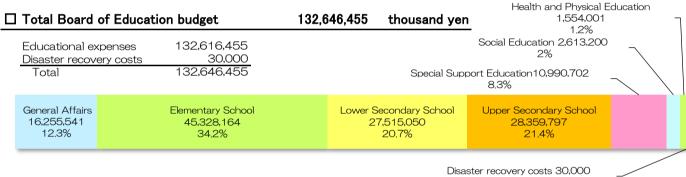
## Prefectural Budget and Educational Expenditures ☐ Total Budget 748,631,212 thousand yen

(2021 the initial budget)
Unit:Thousand yen



Board of Education's Juriction 132,616,455 90.1%

0%



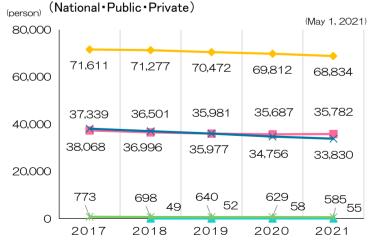
#### Prefectural Expenditure on Education Educational Expenditure Per Student Unit:Thousand yen Unit: hundred million yen Display with (1) in case of less than one thousand yen and Adjust in the total sum Display in units of one thousand yen in case of one thousand yen and over. #Figures are rounded to the nearest unit.158411584 (2019)8,000 40% - 18 5 7,487 80 1,327 Kindergarten 1,224 7,245 7,260 Center for Early Childhood 82 1,321 -1-1 1,239 6,960 6,97 Education and Care 583 262 **15**6 1,220 Elementary School 219 6,000 30% 715 314 1<mark>26</mark> 1,419 Lower Secondary School 264 Compulsory Education 1,487 School 3,706 22.2% 20% 4,000 21.4% 21.1% 20.6% 2,331 19.7% 7,524\_ 28 Upper Secondary School - 3 **32** 1,345 1,282 (Full-Time) Upper Secondary School **~** 63 3,085 (Part-Time) 2.000 10% Upper Secondary School 427 3,202 395 (Correspondence) ,530 ,544 School for Special Needs 1,132 ,490 ,496 ,473 0% 5,701 2017 2018 2019 2020 2021 National Prefectural Total Budget Municipal 7,646 Educational Expenditure Others Percentage of Educational Expenditure 0 400 800 1,000 1,200 1,400 1,600

## General Survey of Schools • School Education

|  |                              |             |           |         |       |         |                         |        |         |       |        | (May     | 1, 2021) |
|--|------------------------------|-------------|-----------|---------|-------|---------|-------------------------|--------|---------|-------|--------|----------|----------|
| Type of Schools  |                              | hoole       |           | Schools |       | Classes | Classes Pupils/Students |        | Teacher |       | Staff  |          |          |
| 1 3 1  |                              | 1 10013     | Principal | Branch  | Total |         | Male                    | Female | Total   | Male  | Female | Total    | Otali    |
|  |                              | National    | 1         |         | 1     | 5       | 56                      | 52     | 108     | 1     | 6      | 7        | 1        |
| Kindergarten   |                              | Public      | 21        |         | 21    | 51      | 257                     | 238    | 495     | 5     | 62     | 67       | 6        |
| Milio  | ergarteri                    | Private     | 82        |         | 82    | 393     | 3,654                   | 3,582  | 7,236   | 61    | 796    | 857      | 257      |
|  |                              | Total       | 104       |         | 104   | 449     | 3,967                   | 3,872  | 7,839   | 67    | 864    | 931      | 264      |
|  |                              | National    | 1         |         | 1     | 21      | 286                     | 276    | 562     | 21    | 9      | 30       | 11       |
| Eler   | mentary                      | Public      | 308       | 8       | 316   | 3,431   | 34,584                  | 32,937 | 67,521  | 2,170 | 3,081  | 5,251    | 633      |
| S  | chool                        | Private     | 6         |         | 6     | 39      | 372                     | 379    | 751     | 30    | 43     | 73       | 13       |
|  |                              | Total       | 315       | 8       | 323   | 3,491   | 35,242                  | 33,592 | 68,834  | 2,221 | 3,133  | 5,354    | 657      |
|  |                              | National    | 1         |         | 1     | 12      | 213                     | 212    | 425     | 15    | 10     | 25       | 3        |
|  | ower                         | Prefectural | 3         |         | 3     | 27      | 540                     | 537    | 1,077   | 30    | 31     | 61       | 3        |
| Sec  | condary                      | Municipal   | 164       | 2       | 166   | 1,389   | 16,511                  | 15,860 | 32,371  | 1,516 | 1,469  | 2,985    | 299      |
| S  | chool                        | Private     | 16        |         | 16    | 68      | 1,025                   | 884    | 1,909   | 99    | 67     | 166      | 21       |
|  |                              | Total       | 184       | 2       | 186   | 1,496   | 18,289                  | 17,493 | 35,782  | 1,660 | 1,577  | 3,237    | 326      |
| Edu  | npulsory<br>ucation<br>chool | Municipal   | 2         |         | 2     | 11      | 30                      | 25     | 55      | 12    | 13     | 25       | 8        |
| $\subset$  |                              | Prefectural | 54        |         | 54    | 683     | 11,682                  | 10,082 | 21,764  | 1,372 | 690    | 90 2,062 | 395      |
| <del>g</del>   |                              | Municipal   | 1         |         | 1     | 18      | 103                     | 605    | 708     | 57    | 27     | 84       | 10       |
| 4  | Full-Time                    | Private     | 22        |         | 22    | -       | 5,351                   | 6,007  | 11,358  | 555   | 269    | 824      | 243      |
| 8  |                              | Total       | 77        |         | 77    | 701     | 17,136                  | 16,694 | 33,830  | 1,984 | 986    | 2,970    | 648      |
| Upper Secondary School   | Part-Time                    | Prefectural | 2(6)      |         | 2(6)  | 58      | 372                     | 213    | 585     | 116   | 45     | 161      | 28       |
| dar  |                              | Prefectural | (2)       |         | (2)   | -       | 513                     | 542    | 1,055   | 23    | 18     | 41       | 5        |
| S  | Correspondence               | Private     | 1         |         | 1     | -       | 194                     | 225    | 419     | 10    | 4      | 14       | 7        |
| 앍  |                              | Total       | 1(2)      |         | 1(2)  | -       | 707                     | 767    | 1,474   | 33    | 22     | 55       | 12       |
| <u>o</u> _   | То                           | tal         | 80(8)     |         | 80(8) | -       | 18,215                  | 17,674 | 35,889  | 2,133 | 1,053  | 3,186    | 688      |
| 8  | Blind                        | Prefectural | 1         |         | 1     | 11      | 11                      | 5      | 16      | 21    | 20     | 41       | 17       |
| 8  | Deaf                         | Prefectural | 1         |         | 1     | 26      | 27                      | 24     | 51      | 25    | 48     | 73       | 21       |
| for s  |                              | National    | 1         |         | 1     | 9       | 31                      | 21     | 52      | 13    | 14     | 27       | 4        |
| pec.   | Handicapped                  | Prefectural | 11        | 4       | 15    | 394     | 1,035                   | 561    | 1,596   | 360   | 617    | 977      | 133      |
| School for Special Needs   |                              | Total       | 12        | 4       | 16    | 403     | 1,066                   | 582    | 1,648   | 373   | 631    | 1,004    | 137      |
| ed<br>S  | То                           | tal         | 14        | 4       | 18    | 440     | 1,104                   | 611    | 1,715   | 419   | 699    | 1,118    | 175      |
|  |                              | National    | 1         |         | 1     | -       | 5,616                   | 3,465  | 9,081   | 881   | 261    | 1,142    |          |
| Llo  | iversity                     | Prefectural | 1         |         | 1     | -       | 1,578                   | 1,476  | 3,054   | 108   | 48     | 156      |          |
| Ori  | iivol Sity                   | Private     | 6         |         | 6     | -       | 2,612                   | 4,184  | 6,796   | 247   | 159    | 406      |          |
|  |                              | Total       | 8         |         | 8     | -       | 9,806                   | 9,125  | 18,931  | 1,236 | 468    | 1,704    |          |
| Junio  | or College                   | Private     | 2         |         | 2     | -       | 68                      | 629    | 697     | 29    | 30     | 59       |          |
| Technical College         National         1         1         -         721         186         907         56         7         63 |                              |             |           |         | -     |         |                         |        |         |       |        |          |          |
| 注 1) () shows additional schools which fit the criteria but are included elsewhere. [School Basic Survey]                            |                              |             |           |         |       |         |                         |        |         |       |        |          |          |

- 1) ( ) shows additional schools which fit the criteria but are included elsewhere.
  - 2) Schools approved to set up but without students are not included (except for kindergarten).
  - 3) 「-」 is not subject to school basic survey.

## Changes in the Number of Students

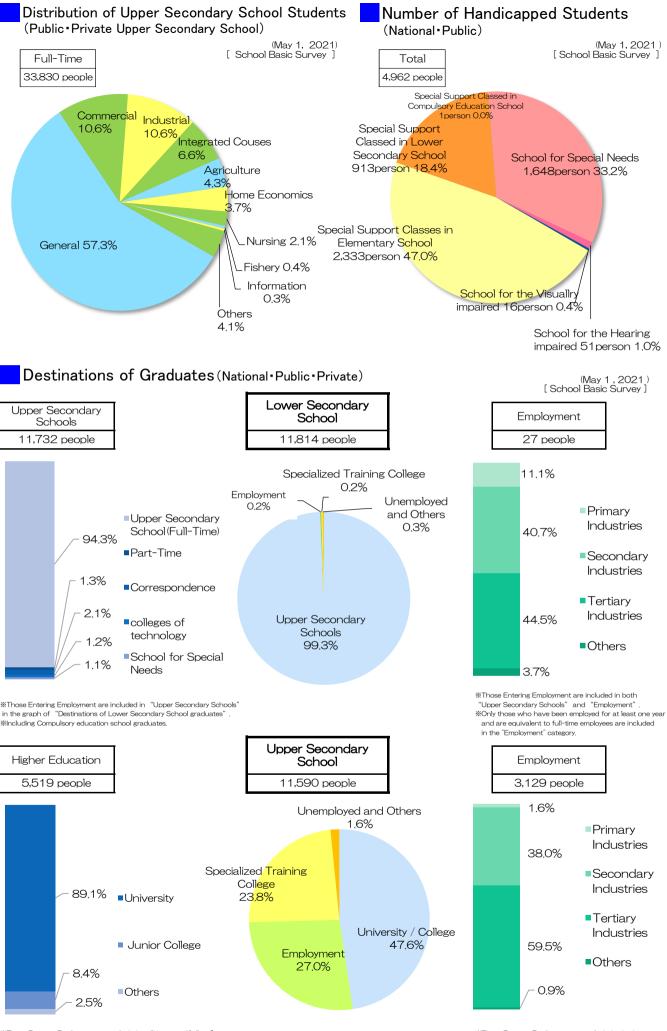


- Elementary School
- ---Lower Secondary School
- Compulsory Education School
  - Upper Secondary School(Full-Time)
- Upper Secondary School (Part-Time)

## Changes of Enrollment Rate (National Public Private)



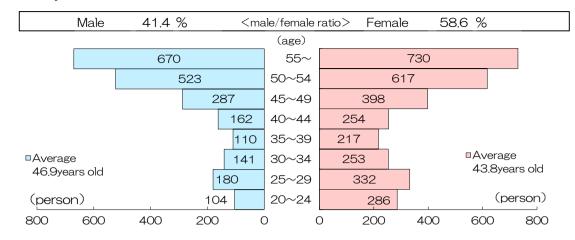
- Lower Secondary School Going on to Upper Secondary(National)
- Lower Secondary School Going on to Upper Secondary(Prefectural)
- Upper Secondary School Going on to Higher Education (National)
- Upper Secondary School Going on to Higher Education (Prefectural)



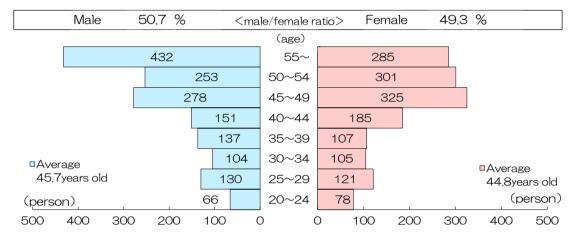
 $<sup>\</sup>hbox{\it \%Those Entering Employment are included in "University/College"} in the graph of `Destinations of Upper Secondary School graduates'.}$ 

%Those Entering Employment are included in both "Higher Education" and "Employment".
%Only those who have been employed for at least one year and are equivalent to full-time employees are included in the 'Employment' category.

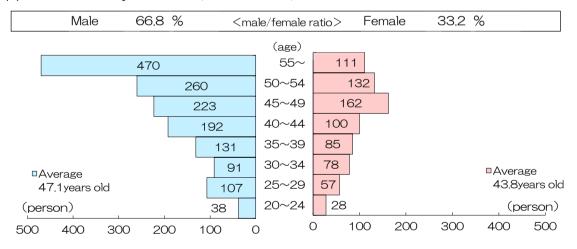
### ☐ Elementary School



### ☐ Lower Secondary School



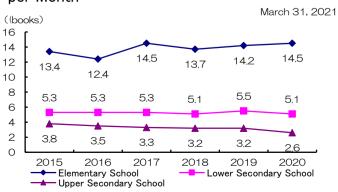
#### ☐ Upper Secondary School (Prefectural)



## Percentage of Children who did not read any Books in one Month(Public)

|                     |             |       |       | N     | March 3 | 1, 2021 |
|---------------------|-------------|-------|-------|-------|---------|---------|
|                     |             | 2016  | 2017  | 2018  | 2019    | 2020    |
| Elementary          | Prefectural | 0.1%  | 0.3%  | 0.1%  | 0.2%    | 0.2%    |
| School              | National    | 4.0%  | 5.6%  | 8.1%  | 6.8%    | -       |
| Lower               | Prefectural | 1.1%  | 0.5%  | 0.1%  | 1.0%    | 0.5%    |
| Secondary<br>School | National    | 15.4% | 15.0% | 15.3% | 12.5%   | -       |
| Upper               | Prefectural | 11.9% | 11.9% | 11.9% | 12.3%   | 12.6%   |
| Secondary<br>School | National    | 57.1% | 50.4% | 55.8% | 55.3%   | -       |

### Average Number of Books Read by Children per Month



## Physical Characteristics and Ability of Students (Public)

Above Prefectural and National

|                      |                               |           |          |             |        | ove Prefectural an |             |
|----------------------|-------------------------------|-----------|----------|-------------|--------|--------------------|-------------|
| category             | physical                      | sex       | National | Prefectural | sex    | National           | Prefectural |
|                      | Height (cm)                   |           | 140.10   | 138.40      |        | 141.50             | 140.00      |
|                      | Weight (kg)                   |           | 35.90    | 34.40       |        | 35.40              | 34.60       |
|                      | Grip Strength (kg)            | N 4 - 1 - | 17.48    | _           |        | 17.35              | _           |
|                      | Sit-Ups (times)               |           | 20.84    | _           |        | 19.20              | _           |
| Elementary<br>School | Sitting Front Stretch (cm)    |           | 34.09    | _           | Female | 39,88              | _           |
| (10years old)        | Side Step (point)             | Male      | 44.40    | _           | remale | 42.80              | _           |
|                      | 20m Shuttle Run (times)       |           | 53.60    | _           |        | 41.89              | _           |
|                      | 50m run (second)              |           | 9.15     | _           |        | 9.47               | _           |
|                      | Forward Jump (cm)             |           | 156.87   | _           |        | 149.20             | _           |
|                      | Softball Throw (m)            |           | 23.12    | _           |        | 14.21              | _           |
|                      | Height (cm)                   |           | 161.40   | 159.60      |        | 155.20             | 154.50      |
|                      | Weight (kg)                   | Male      | 50.90    | 49.80       | Female | 47.90              | 48.00       |
|                      | Grip Strength (kg)            |           | 30.58    | _           |        | 24.17              | _           |
|                      | Sit-Ups (times)               |           | 27.57    | _           |        | 22.63              | _           |
| Lower Secondary      | Sitting Front Stretch (cm)    |           | 44.99    | _           |        | 47.61              | _           |
| School               | Side Step (point)             |           | 54.13    | _           |        | 48.57              | _           |
| (13years old)        | Long Distance Running(second) |           | 401.17   |             |        | 302.54             | _           |
|                      | 20m Shuttle Run (times)       |           | 81.40    | _           |        | 58.67              | _           |
|                      | 50m run (second)              |           | 7.90     | _           |        | 8.79               | _           |
|                      | Forward Jump (cm)             |           | 203.32   | _           |        | 173.87             | _           |
|                      | Handball Throw (m)            |           | 21.34    | _           |        | 13.37              | _           |
|                      | Height (cm)                   |           | 170.20   | 169.70      |        | 157.70             | 157.30      |
|                      | Weight (kg)                   |           | 60.90    | 61.30       |        | 51.90              | 52.50       |
|                      | Grip Strength (kg)            |           | 39.60    | _           |        | 26.09              | _           |
|                      | Sit-Ups (times)               |           | 29.03    | _           |        | 23.53              | _           |
| Upper Secondary      | Sitting Front Stretch (cm)    |           | 48.26    | _           |        | 49.19              | _           |
| School               | Side Step (point)             | Male      | 56.49    | _           | Female | 48.33              | _           |
| (16years old)        | Long Distance Running(second) |           | 387.23   | _           |        | 305.51             | _           |
|                      | 20m Shuttle Run (times)       |           | 83.29    | _           |        | 48.82              | _           |
|                      | 50m run (second)              |           | 7.31     | _           |        | 8.96               | _           |
|                      | Forward Jump (cm)             |           | 224.02   | _           |        | 173,26             | _           |
|                      | Handball Throw (m)            |           | 25.05    | _           |        | 14.39              | _           |

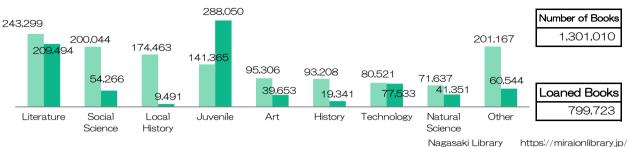
<sup>\*\*</sup>The national averages for physical fitness and athletic ability which have been published by the government are given as "reference values" due to the inability to collect data because of the new coronavirus infection.

<sup>\*\*</sup>Survey was not conducted in this prefecture due to the new coronavirus infection.

## Social Education The Development of An Internationally-Oriented and Information-Intensive Society

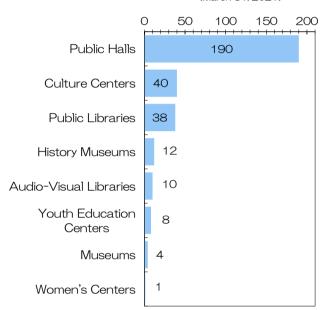
### Total Numbers of Volumes and Loan Statistics in The Prefectural Library





## Facilities for Social Education

### (March 31, 2021)



## Life long Learning Courses for the Residents

(March 31,2021)

|    | course   | classes | students<br>(annual) |
|----|--|---------|----------------------|
| -1 | Learn About "My Hometown,<br>Nagasaki!"                      | 309     | 14,935               |
| 2  | Know About "Society and Economy!"                            | 211     | 24,614               |
| 3  | Know About "Nature and Science!"                             | 148     | 26,166               |
| 4  | Learn "Wisdom of Family Life!"                               | 222     | 1,498                |
| 5  | Learn About "Raising Children!"                              | 60      | 1,439                |
| 6  | Get Familiar With "Art and Culture (Appreciation)!"          | 153     | 72,638               |
| 7  | Get Familiar With "Art and Culture(Learning)!"               | 354     | 3,435                |
| 8  | Learn "Expertise!"   | 170     | 3,538                |
| 9  | Enjoy "Sports and Experience-<br>based Learning Activities!" | 205     | 4,839                |
| 10 | Work On "Health Promotion!"                                  | 182     | 3,239                |
| 11 | Learn About "Information<br>Systems!"                        | 38      | 590                  |
| 12 | Learn "A Foreign Language and Foreign Culture!"              | 60      | 6,462                |
| 13 | Get Concerned With "Volunteer Activities!"                   | 4       | 0                    |
|    | Total  | 2,116   | 163,393              |

## Number of Designated Cultural Properties

| (September 1 | , 2021) |
|--------------|---------|
|--------------|---------|

| ca                     | tegory   | facilities |
|------------------------|--|------------|
|                        | National Treasures   | 3          |
| _                      | Important Cultural Properties (Structure)                            | 68         |
| National Specified     | Important Intangible Folk Relics                                     | 8          |
| iona                   | Special Historic Places  | 2          |
| ત્રો ડ                 | Histroric Places   | 30         |
| pec                    | Special Scenic Spots   | 1          |
| ifie                   | Scenic Spots   | 6          |
| р                      | Natural Monuments  | 35         |
|                        | Subtotal   | 153        |
| ca                     | tegory   | facilities |
| National<br>Selected   | Important Preservation Districts for Historic<br>Groups of Buildings | 4          |
| ion;<br>ecte           | Important cultural landscapes  | 7          |
| al<br>d                | Subtotal   | 11         |
| ca                     | tegory   | facilities |
| reg                    | Tangible Cultural Properties   | 130        |
| National<br>egistrated | Monuments  | 3          |
| nal<br>ted             | Subtotal   | 133        |
|                        | tegory   | facilities |
| National<br>Designated | Important Objects of Arts  | 4          |
| റമി<br>ated            | Subtotal   | 4          |
| ca                     | tegory   | facilities |
| Ъ                      | Tangible Cultural Properties   | 153        |
| refectural Specified   | Intangible Cultural Properties                                       | 5          |
| ectu                   | Tangible Folk Relics   | 10         |
| ıra                    | Intangible Folk Relics   | 22         |
| 1 St                   | Historic Places  | 94         |
| рес                    | Scenic Spots   | 1          |
| ifie                   | Natural Monuments  | 105        |
| Q                      | Subtotal   | 390        |
|                        | Total  | 691        |

Nagasaki Manabi Net

http://manabi.news.ed.jp/manabinet/manabihp.php

## School Trips Overseas in Prefectural Schools

|                   | (September 1, 2021) |                       |                         |         |  |  |
|-------------------|---------------------|-----------------------|-------------------------|---------|--|--|
|                   |                     | Destination / Schools |                         |         |  |  |
| year              | Korea               | China                 | Singapore •<br>Malaysia | Vietnam |  |  |
| 1986<br>~<br>2016 | total 123           | total 172             | 6                       | 8       |  |  |
| 2017              | 0                   | 0                     | 2                       | 4       |  |  |
| 2018              | 1                   | 0                     | 2                       | 4       |  |  |
| 2019              | 1                   | 0                     | 3                       | 4       |  |  |
| 2020              | 0                   | 0                     | 0                       | 0       |  |  |
| 2021              | 0                   | 0                     | 0                       | 0       |  |  |

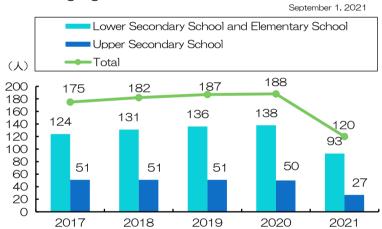


(March 1, 2021)

## Number of Teachers Sent Overseas

#### (2021) Purpose of Number of Destination Mission Teachers Japanese School Europe · Asia · 21 Abroad Others Dispatch of 0 Japanese Ο Teachers Total 21

## Yearly Trend in The Number of Assistant Language Teachers



## Students per Computer, School Online (Public)

| 3 Students Per Computer |             | Unit : person | □Percentag | ge of Installation o | f LAN In classroom | 1 |
|-------------------------|-------------|---------------|------------|----------------------|--------------------|---|
|                         | Prefectural | National      |            | Prefectural          | National           |   |

|                                   | Prefectural | National |
|-----------------------------------|-------------|----------|
| Elementary<br>School              | 1.1         | 1.3      |
| Lower<br>Secondary<br>School      | 1           | 1.2      |
| Compulsory<br>Education<br>School | 0.6         | 1        |
| Upper<br>Secondary<br>School      | 3           | 2.5      |
| School For<br>Special<br>Needs    | 1           | 1.3      |
| Average                           | 1.2         | 1.4      |

|                                   | Prefectural | National |
|-----------------------------------|-------------|----------|
| Elementary<br>School              | 94.2 %      | 95.4 %   |
| Lower<br>Secondary<br>School      | 94.5 %      | 94.7 %   |
| Compulsory<br>Education<br>School | 90.9 %      | 96.6 %   |
| Upper<br>Secondary<br>School      | 100 %       | 96.4 %   |
| School For<br>Special<br>Needs    | 100 %       | 95.4 %   |
| Average                           | 95.3 %      | 95.4 %   |

## Organization of the Prefectural Board of Education

